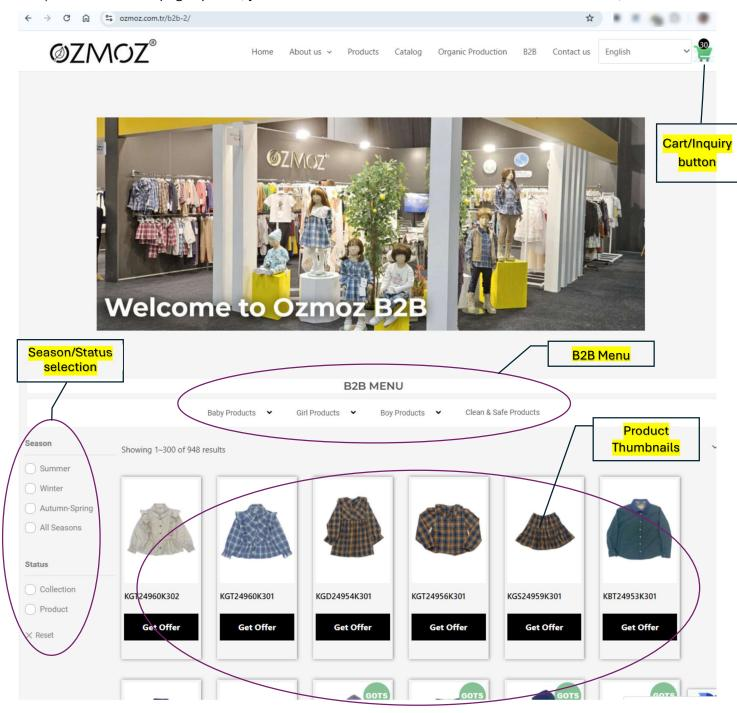
HOW YOU CAN USE OZMOZ B2B WEBSITE?

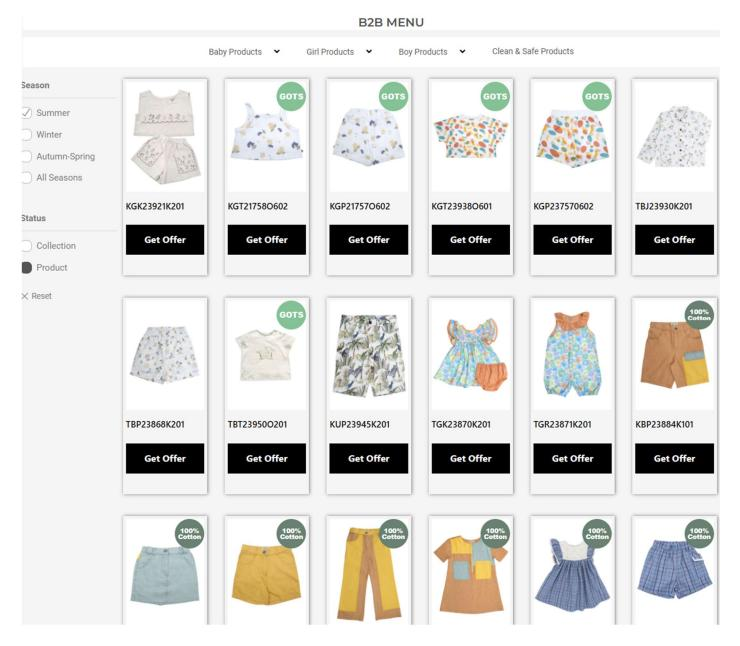
- 1) Open the website, by clicking here: https://www.ozmoz.com.tr/b2b-2/
- 2) When the main page opened, you'll see the selection menus and the Product thumbnails, as below.



B2B Menus, has their own drop-down selections. So you may narrow your search range from there, too.



3) After you make the selection, the system will show you relevant styles' thumbnails to navigate.



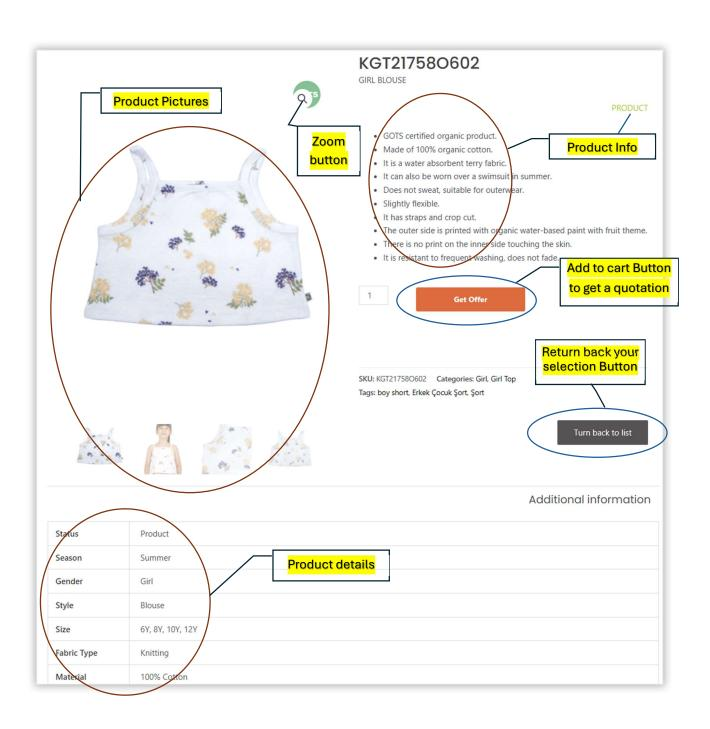
Note: On the left side menu, PRODUCT and COLLECTION options exist under Status.

If a style in COLLECTION status, its mean it has meen designed and sample has made, for exhibition purposes. Of course you may ask questions or enquiries about it, but Its production stage can be a bit longer.

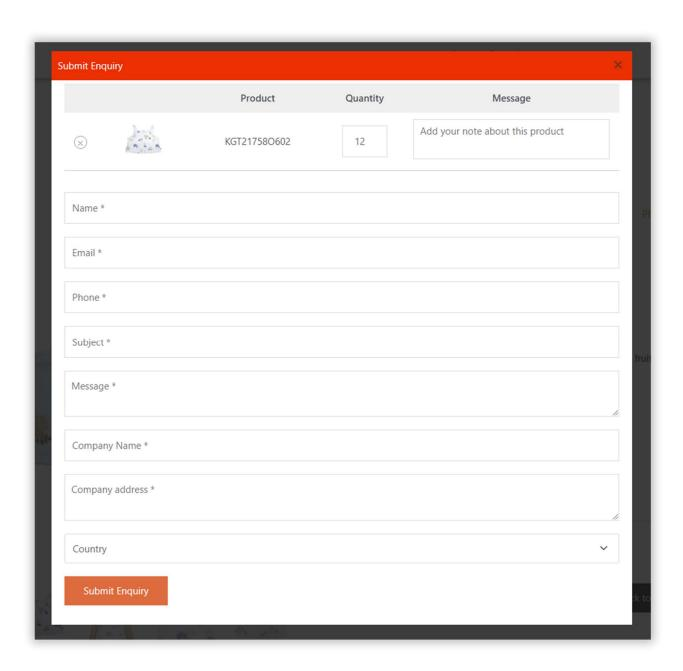
If it is in PRODUCT status, it has been manufactured and in stock. According to your order volume can ship directly. If request amount is bigger than stock, then we inform about its refill period, too.

Here above, we were select "Summer" styles and "Product" as an example, so you may directly order.

4) Then, you can click on any thumbnail, and see/review its big picture, and style, fabric, size, sewing details in product detail page.



5) If you like a style, and would like to get a quotation for it, then simply press the red "Get Offer" button. A pop-up window will be open as seen below, you may change Product quantity there, if you wish.



No need to fill other info at this stage.

If you like to continue to style search, simply click at outside of this window and return to "style detail screen".

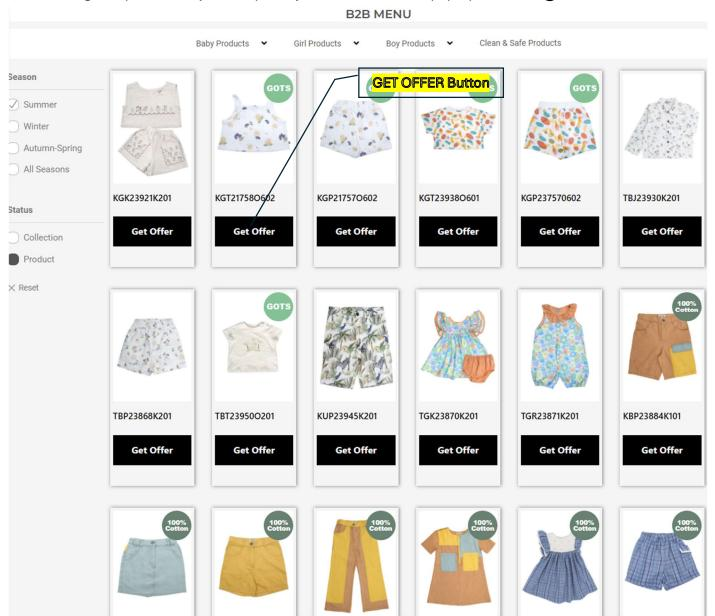
Then, you may click to dark grey "Return back to list" button this window and continue checking other styles in tour selected list as you like.

PS: when add any style to the cart, you will see "Get Offer" button has changed in this style as below:



6) If you know/remember the styles from your previous check or page visits; you can directly add them from the thumbnails page, too. That way simplifies your process.

On this list, each thumbnail has "Get Offer" button, and when you click them, "Submit Enquiry" pop-up window goes open. Just adjust the quantity and click outside of pop-up. That's all

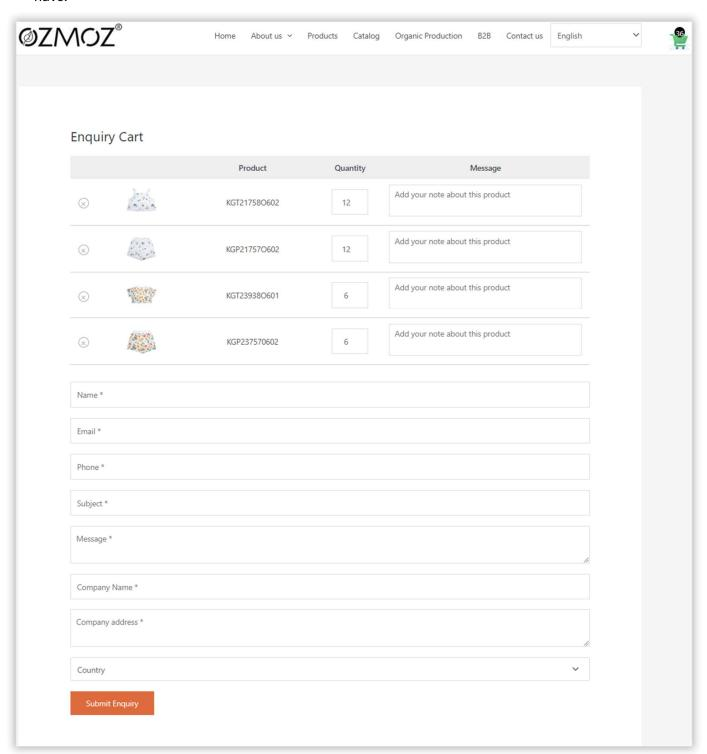




7) After you complete product selection, you can go to cart by clicking the green **cart** up-right corner. Here you also see how many pieces (total) in the cart.

button at

When you click it, enquiry page open together with the list of selected items. You may review styles, if you wish you may remove them by clicking \otimes symbol at left, or adjust the quantities or add notes if you have.



Then; Please fill the * marked areas, and send the enquiry form, by pressing the "Submit Enquiry" button.

Your enquiry will arrive us shortly and we will do our best to make you a good offer 😊

